

İzmir Kâtip Çelebi University Department of Engineering Sciences Phy102 Physics II Midterm Examination November 10, 2022 17:00 – 18:30 Good Luck!

NAME-SURNAME:

SIGNATURE:

ID:

DEPARTMENT:

INSTRUCTOR:

DURATION: 90 minutes

 \diamond Answer all the questions.

◊ Write the solutions explicitly and clearly.
 Use the physical terminology.

 \diamond You are allowed to use Formulae Sheet.

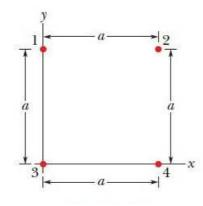
 \diamond Calculator is allowed.

 \diamond You are not allowed to use any other electronic equipment in the exam.

Question	Grade	Out of
1A		15
1B		15
2		20
3		20
4		20
5		20
TOTAL		110

This page is intentionally left blank. Use the space if needed.

1. A) In Figure, four particles form a square. The particles have charges $q_1 = 100 \ nC$, $q_2 = -100 \ nC$, $q_3 = 200 \ nC$, $q_4 = -200 \ nC$, and distance $a = 5.0 \ cm$.



- i What are the x and y components of the net electrostatic force on particle 3?
- ii If the charges were $q_1 = q_4 = Q$ and $q_2 = q_3 = q$. What is Q/qif the net electrostatic force on particles 1 and 4 is zero?

B) The density of conduction electrons in aluminum is $2.1 \times 10^{29} m^{-3}$. What is the drift velocity in an aluminum conductor that has a 2.0 μm by 3.0 μm rectangular cross section and when a 32.0 mA current flows through the conductor?

$\begin{array}{c ccccccccccccccccccccccccccccccccccc$	1
$= \frac{1}{3} \frac{2 \times 10^{6} \text{m}}{3} \frac{3 \times 10^{6} \text{m}}{3} \frac{2 \times 10^{6} \text{m}}{3} 2 \times 10^{$	X

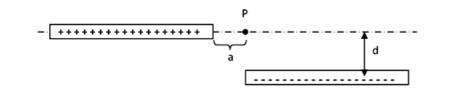
- 2. At some instant the velocity components of an electron moving between two charged parallel plates are $v_x = 3 \times 10^5 \ m/s$ and $v_y = 5.0 \times 10^3 \ m/s$. Suppose the electric field between the plates is given by $\vec{E} = (180N/C)\hat{j}$. In unit-vector notation, what are
 - i the electron's acceleration in that field
 - ii the electron's velocity when its x coordinate has changed by 2.4 cm?

C: elon $\frac{\hat{\Gamma}\vec{E}}{\hat{Q}}(t) = ? \vec{F}\vec{E} = q\vec{E} = (1.6 \times 10^{12})(180N/2)(-3)$ $+ \vec{Q} = 288 \times 10^{-19} (-3) \mathbf{0}$ $\approx M_e \vec{a} = f_E \rightarrow \vec{a} = \frac{288 \times 10^{19} N}{9109 \times 10^{31} kg} (-3) = 3.16 \times 10^{3} m/2(-3)$ $\tilde{n} \rightarrow \chi = \chi - \chi_0 = 2.4 \times 10^{2} m \ \text{more acting on } \chi$ $\approx V_{\pi} = V_{\text{on }} \quad \mathcal{L} = V_{\text{on }} \quad \mathcal{L} = 0 \quad \text{force acting on } \chi$ = 180 7 & Uy= Uy + a → Uy= 5×10m/s - [:

3. A small, nonconducting ball of mass $m = 2 \times 10^{-6} kg$ and charge $q = 4.0 \times 10^{-8} C$ (distributed uniformly through its volume) hangs from an insulating thread that makes an angle $\theta = 60^{\circ}$ with a vertical, uniformly charged **nonconducting sheet** (shown in cross section).

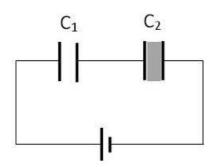
Considering the gravitational force on the ball and assuming the sheet extends far vertically and into and out of the page, calculate the surface charge density σ of the sheet. (Hint: The ball is in equilibrium (stationary).) m M=2×10 (non-)) now, eliminate T ~> 9E = mg tan 60 ~> 9 = mg tan 60 ~ (9.8 m/s2) (8.85×10¹² C/x/m2) tan 60

4. Two very thin non-conducting rods are placed together as shown. Both rods have lengths of L and they carry uniform charges of +q and -q over their lengths. Find the potential at point P at a distance a and d from the positively and negatively charged rods as shown. Don't perform integration.



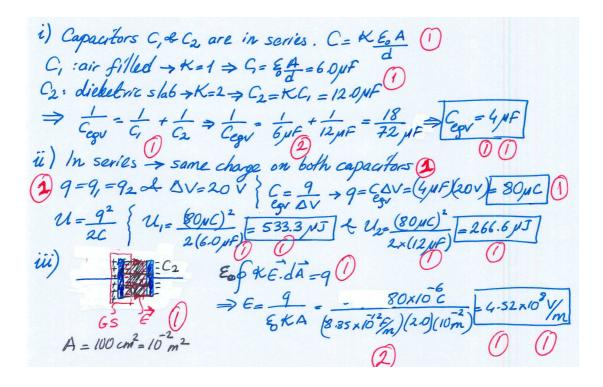
d X V= 1/16 C dv=1 dq 2 dq=? dq=?dx 2 dq=-7d dg= h 3 LD +V

5. The parallel plate capacitors in the given circuit have the same plate area A and plate separation d. The capacitance of the air-filled capacitor is $C_1 = 6.0 \mu$ F. A dielectric slab of dielectric constant $\kappa = 2.0$ is placed between the plates of the second capacitor as shown. The voltage across the combination of capacitors is $\Delta V = 20$ V and the capacitors are fully charged.



 $\Delta V = 20 V$

- i Find the equivalent capacitance of the combination of capacitors.
- ii Calculate the energy stored in each capacitor.
- iii Calculate the electric field in the second capacitor if the area of the capacitor is $100 \ cm^2$.





İzmir Kâtip Çelebi University Department of Engineering Sciences Phy102 Physics II Midterm Examination November 11, 2021 17:00 – 18:30 Good Luck!

NAME-SURNAME:

SIGNATURE:

ID:

DEPARTMENT:

INSTRUCTOR:

DURATION: 90 minutes

 \diamond Answer all the questions.

◊ Write the solutions explicitly and clearly.
 Use the physical terminology.

 \diamond You are allowed to use Formulae Sheet.

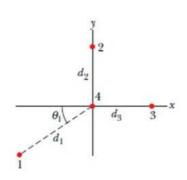
 \diamond Calculator is allowed.

 \diamond You are not allowed to use any other electronic equipment in the exam.

Question	Grade	Out of
1A		15
1B		15
2		20
3		20
4		20
5		20
TOTAL		110

This page is intentionally left blank. Use the space if needed.

1. A) In figure, all four particles are fixed in the xy-plane, and $q_1 = -3.20 \times 10^{-19} C$, $q_2 = +3.20 \times 10^{-19} C$, $q_3 = +6.40 \times 10^{-19} C$, $q_4 = +3.20 \times 10^{-19} C$, $\theta_1 = 35.0^\circ$, $d_1 = 3.00 \ cm$ and $d_2 = d_3 = 2.00 \ cm$.



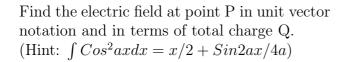
What are the magnitude and direction of the net electrostatic force on particle 4 due to the other three particles?

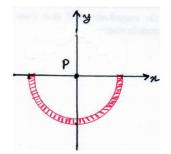
4 $q_{1}=-3.2\times10^{-19}$ $q_{2}=1q_{1}1$ $q_{3}=21q_{1}1$ $q_{4}=1q_{1}1$ $q_{4}=1q_{1}1$ $q_{4}=35^{\circ}2$ $d_{1}=35^{\circ}2$ $d_{1}=3\times10^{-20}$ $F_{4},nel_{1}x=F_{4}3,x+F_{4}1,n$ $F_{4},nel_{1}y=F_{4}2,y+F_{4}1,y$ $F_{4},nel_{2}y=F_{4}2,y+F_{4}1,y$ aget particle: $\Rightarrow F_{4}net_{1}x = -F_{43} - |F_{41}|\cos 35$ $F_{4}net_{1}y = -F_{42} - |F_{41}|\sin 3$ $F_{4}net_{1}y = -F_{42} - |F_{41}|\sin 3$ $F_{4}net_{1}y = -F_{42} - |F_{41}|\sin 3$ $= -k \frac{|9_{4}||9_{2}|}{d_{3}^{2}} - k \frac{|9_{4}||4_{1}|}{d_{1}^{2}} - k \frac{|9_{4}||9_{1}|}{d_{1}^{2}} Funting = - (899×10 Not/2)(32×10-19) (3×10m)2 $F_{ynet} = \sqrt{F_{ynet}} + F_{ynet} = (-5.44 \times 10^{-24})^2 + 1-280 \times 10^{-24})^2 = 6.16 \times 10^{-24}$

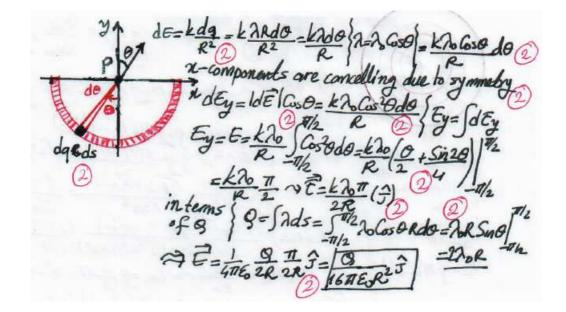
B) The density of conduction electrons in aluminum is $2.1 \times 10^{29} m^{-3}$. What is the drift velocity in an aluminum conductor that has a 2.0 μm by 3.0 μm rectangular cross section and when a 32.0 mA current flows through the conductor?

$\begin{array}{c ccccccccccccccccccccccccccccccccccc$	1
$= \frac{1}{3} \frac{2 \times 10^{6} \text{m}}{3} \frac{3 \times 10^{6} \text{m}}{3} \frac{3 \times 10^{6} \text{m}}{3} \frac{3 \times 10^{6} \text{m}}{3} \frac{3 \times 10^{6} \text{m}}{3} \frac{3 \times 10^{6} \text{m}}{3} \frac{2 \times 10^{6} \text{m}}{3} 2 \times 10^{$	X

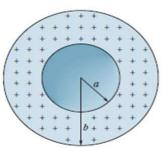
2. Semicircular wire shown in figure below has a non-uniform charge distribution $\lambda(\theta) = \lambda_0 Cos\theta$.








3. Figure shows a spherical shell with uniform volume charge density $\rho = (1.56 \times 10^{-9} \ C/m^3)$, inner radius $a = 10 \ cm$, and outer radius b = 2.00a.



What is the magnitude of the electric field at radial distances

i r = 1.5aii r = 3.00b

Hints: Use Gauss' Law. Volume of the spherical shell: $\frac{4}{3}\pi(b^3-a^3)$.



4. The electric potential at points in an xy plane is given by $V = 4x^2 - 2y^3$. In unit vector notations, what is the electric field at point (1m, 2m)?

V12,y)=422-2y3 & Es=-2V $\vec{E}(x=1_{m}, y=2_{m}) = \left[-8\hat{i}+24\hat{j}\right]$

5. In figure below, the parallel plate capacitor of plate area $2 \times 10^{-2} m^2$ is filled with two dielectric slabs, each with thickness 2.00 mm. One slab has dielectric constant 3.00, and the other, 4.00. How much charge does the 7.00V battery store on the capacitor?



A=2×10 m2 d=2×10m K1=3 fK2=4 V=7V 9=? 4 80 In Eo A= 4 Eo A/d C2=K2C03 $\frac{C}{Nm^2} \frac{m^2}{m} \sim F \sim \frac{Q}{V} = \frac{Q}{1/Q} = \frac{Q^2}{Fx}$ mit cheek $V = \frac{Q}{1/Q} = \frac{Q^2}{Fx}$ 52 ×10 F ~> 9 = Cegn = (1.52x 1.06×10



İzmir Kâtip Çelebi University Department of Engineering Sciences Phy102 Physics II Midterm Examination November 03, 2019 15:30 – 17:30 Good Luck!

NAME-SURNAME:

SIGNATURE:

ID:

DEPARTMENT:

INSTRUCTOR:

DURATION: 120 minutes

 \diamond Answer all the questions.

◊ Write the solutions explicitly and clearly.
 Use the physical terminology.

◊ You are allowed to use Formulae Sheet.

 \diamond Calculator is allowed.

 \diamond You are not allowed to use any other electronic equipment in the exam.

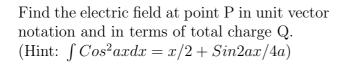
Question	Grade	Out of
1A		15
1B		15
2		20
3		20
4		20
5		20
TOTAL		110

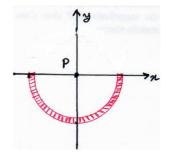
This page is intentionally left blank. Use the space if needed.

1. A) A point charge $q_1 = 8 nC$ is at the origin and a second point charge $q_2 = 12 nC$ is on the x-axis at x=4 m. Find the net electric force they exert on $q_3 = -5 nC$ located on the y-axis at y=3.0 m in vector notation, magnitude and angle.

F314 = F31 + F32 93=-5m IF31 him 9,= 8nc 9,= 12nc = 4×108N 1F32 = K 1931 921 = 2.16,40 € =_ 32,x= $\pi/\log\theta = 2$ 52/Su +1.73NON2 3 5.6×10 9 720

B) Semicircular wire shown in figure below has a non-uniform charge distribution $\lambda(\theta) = \lambda_0 Cos\theta$.





ylet	dE=kdg=kARdo-kAdo R=2, Gs0 = KA Gs0 do 2
e de	n-components are concelling due to symmetry
Contraction of the second	$E_{y} = E_{z} \frac{k\lambda_{0}}{R} \frac{1}{-\pi/2} \frac{1}{R} \frac{1}{R} \frac{1}{2} \frac{1}{R} \frac{1}{R} \frac{1}{2} \frac{1}{R} \frac{1}{R} \frac{1}{2} \frac{1}{R} \frac{1}{R} \frac{1}{2} \frac{1}{R$
dq&ds	$=\frac{k\lambda_0}{R}\frac{\pi}{2} \rightarrow \overline{t} = \frac{k\lambda_0}{R}\frac{\sigma}{2} \qquad \frac{\kappa_0}{2} \qquad \kappa_$
	interms $8 = 5 \lambda ds = 5^{1/2} \lambda cos \theta R do = \lambda ch Sm \theta = 1/2$
	$\Rightarrow \vec{E} = \frac{1}{4\pi\epsilon} \frac{Q}{2R} \frac{\pi}{3} = \frac{1}{4\pi\epsilon} \frac{Q}{2R} \frac{R}{3} = \frac{1}{$
	of g $g = \int Ads = \int \frac{\pi}{2} \lambda_0 \cos \theta R d\theta = \lambda_0 R \sin \theta$ $\Rightarrow \vec{E} = \frac{1}{4\pi\epsilon_0} \frac{q}{2R} \frac{\pi}{2R} \hat{g} = \begin{bmatrix} q \\ 16\pi\epsilon_0 R^2 \hat{g} \end{bmatrix} = \frac{1}{2} \lambda_0 R$

2. A proton moves at $4.5 \times 10^5 \ m/s$ in the horizontal direction. It enters a uniform vertical electric field with a magnitude of $9.6 \times 10^3 \ N/C$.

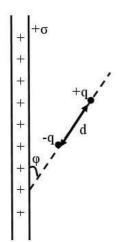
Ignoring any gravitational effects, find

- i the time required for the proton to travel 5 cm horizontally,
- iii the horizontal and vertical components of the velocity after the proton has traveled 5 cm horizontally.

3. Figure below shows a section of a conducting rod of radius $R_1 = 1.30 \ mm$ and length $L = 11.00 \ m$ inside a thin-walled coaxial conducting cylindrical shell of radius $R_2 = 10.0R_1$ and the (same) length L. The net charge on the rod is $Q_1 = +3.40 \times 10^{-12} \ C$; that on the shell is $Q_2 = -2.00Q_1$

i What are the magnitude *E* and direction
(radially inward or outward) of the elec-
tric field at radial distance
$$r = 2.00R_2$$
?
ii What are *E* and the direction at $r = 5.00R_1$?
iii What is the charge on the interior and
exterior surface of the shell?
$$\mathbf{K}_{2}=100R_{1}=130\times10^{-n}$$
$$\mathbf{K}_{2}=100R_{1}=130\times10^{-n}$$
$$\mathbf{K}_{2}=100R_{1}=130\times10^{-n}$$
$$\mathbf{K}_{2}=100R_{1}=130\times10^{-n}$$
$$\mathbf{K}_{2}=100R_{1}=130\times10^{-n}$$
$$\mathbf{K}_{2}=100R_{1}=130\times10^{-n}$$
$$\mathbf{K}_{2}=100R_{1}=130\times10^{-n}$$
$$\mathbf{K}_{2}=100R_{1}=130\times10^{-n}$$
$$\mathbf{K}_{2}=100R_{1}=130\times10^{-n}$$
$$\mathbf{K}_{2}=100R_{1}=10\times10^{-1}$$
$$\mathbf{K}_{2}=100R_{1}=10\times10^{-1}$$
$$\mathbf{K}_{2}=100R_{1}=10\times10^{-1}$$
$$\mathbf{K}_{2}=100R_{1}=10\times10^{-1}$$
$$\mathbf{K}_{2}=100R_{1}=10\times10^{-1}$$
$$\mathbf{K}_{2}=100R_{1}=10\times10^{-1}$$
$$\mathbf{K}_{2}=100R_{1}=10\times10^{-1}$$
$$\mathbf{K}_{2}=100R_{1}=10\times10^{-1}$$
$$\mathbf{K}_{1}=10\times10^{-1}$$
$$\mathbf{K}_{2}=100R_{1}=10\times10^{-1}$$
$$\mathbf{K}_{1}=10\times10^{-1}$$
$$\mathbf{K}_{2}=100R_{1}=10\times10^{-1}$$
$$\mathbf{K}_{1}=10\times10^{-1}$$
$$\mathbf{K}_{2}=10\times10^{-1}$$
$$\mathbf{K}_{2}=10\times$$

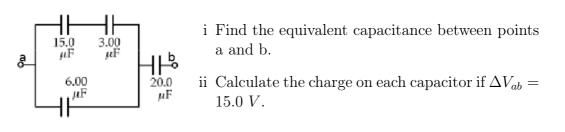
4. An electric dipole of two opposite charges of magnitude $q = 1.50 \ \mu C$, separated by a distance $d = 1.20 \ cm$ is placed near an infinitely large plane of charge of uniform charge density $\sigma = 1.77 \ \mu C/m^2$. The axis of the electric dipole makes an angle of $\varphi = 37^{\circ}$ with the plane, as shown in the figure.



- i Find the magnitude of the electric field due to the plane. Show its direction on the figure.
- ii Calculate the magnitude of the electric dipole moment. Show its direction on the figure.
- iii Calculate the magnitude of the torque acting on the electric dipole. Show its direction on the figure.
- iv How much work must be done by an external agent to turn the electric dipole by 90° in clockwise direction?

 $7 \times 10^{6} C/m^{2} \ \ non-conducting plane$ $T = <math>\frac{1.77 \times 10^{6} \ \ C/m^{2}}{2 \times 8.85 \times 10^{12} \ \ C/Nm^{2}} = \frac{10^{5} \ \ N/c}{magnitude}$ P=1.50×10 C×1.20×10 m= 1.8×10 $\vec{z} = \vec{p} \times \vec{E} \sim |\vec{z}| = |\vec{p}||\vec{E}| \text{Sim53} = (1.8 \times 10^{\circ} \text{Cm})(0^{\circ} \text{M}) + \vec{p}$ $= 1.44 \times 10^{\circ} \text{Nm} \otimes \text{into the page} + 3$ $= 1.44 \times 10^{\circ} \text{Nm} \otimes \text{into the page} + 3$ $= 1.44 \times 10^{\circ} \text{Nm} \otimes \text{into the page} + 3$ $= 1.44 \times 10^{\circ} \text{Nm} \otimes \text{into the page} + 3$ $= 1.44 \times 10^{\circ} \text{Nm} \otimes \text{into the page} + 3$ $= 1.44 \times 10^{\circ} \text{Nm} \otimes \text{into the page} + 3$ $= 1.44 \times 10^{\circ} \text{Nm} \otimes \text{into the page} + 3$ $= 1.44 \times 10^{\circ} \text{Nm} \otimes \text{into the page} + 3$ $= 1.44 \times 10^{\circ} \text{Nm} \otimes \text{into the page} + 3$ $= 1.44 \times 10^{\circ} \text{Nm} \otimes \text{into the page} + 3$ $= 1.44 \times 10^{\circ} \text{Nm} \otimes \text{into the page} + 3$ $= 1.44 \times 10^{\circ} \text{Nm} \otimes \text{into the page} + 3$ $= 1.44 \times 10^{\circ} \text{Nm} \otimes \text{into the page} + 3$ $= 1.44 \times 10^{\circ} \text{Nm} \otimes \text{into the page} + 3$ $= 1.44 \times 10^{\circ} \text{Nm} \otimes \text{into the page} + 3$ $= 1.44 \times 10^{\circ} \text{Nm} \otimes \text{into the page} + 3$ $= 1.44 \times 10^{\circ} \text{Nm} \otimes \text{into the page} + 3$ $= 1.44 \times 10^{\circ} \text{Nm} \otimes \text{into the page} + 3$ $= 1.44 \times 10^{\circ} \text{Nm} \otimes \text{into the page} + 3$ $= 1.44 \times 10^{\circ} \text{Nm} \otimes \text{into the page} + 3$ $= 1.44 \times 10^{\circ} \text{Nm} \otimes \text{into the page} + 3$ $= 1.44 \times 10^{\circ} \text{Nm} \otimes \text{into the page} + 3$ $= 1.44 \times 10^{\circ} \text{Nm} \otimes \text{into the page} + 3$ $= 1.44 \times 10^{\circ} \text{Nm} \otimes \text{into the page} + 3$ $= 1.44 \times 10^{\circ} \text{Nm} \otimes \text{into the page} + 3$ $= 1.44 \times 10^{\circ} \text{Nm} \otimes \text{into the page} + 3$ $= 1.44 \times 10^{\circ} \text{Nm} \otimes \text{into the page} + 3$ $= 1.44 \times 10^{\circ} \text{Nm} \otimes \text{into the page} + 3$ $= 1.44 \times 10^{\circ} \text{Nm} \otimes \text{into the page} + 3$ $= 1.44 \times 10^{\circ} \text{Nm} \otimes \text{into the page} + 3$ $= 1.44 \times 10^{\circ} \text{Nm} \otimes \text{into the page} + 3$ $= 1.44 \times 10^{\circ} \text{Nm} \otimes 10$

5. Four capacitors are connected as shown in Figure.





İzmir Kâtip Çelebi University Department of Engineering Sciences Phy102 Physics II Midterm Examination November 06, 2018 16:30 – 18:30 Good Luck!

NAME-SURNAME:

SIGNATURE:

ID:

DEPARTMENT:

DURATION: 120 minutes

 \diamond Answer all the questions.

◊ Write the solutions explicitly and clearly.
 Use the physical terminology.

 \diamond You are allowed to use Formulae Sheet.

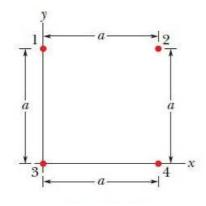
 \diamond Calculator is allowed.

◊ You are not allowed to use any other electronic equipment in the exam.

Question	Grade	Out of
1A		15
1B		15
2		20
3		20
4		20
5		20
TOTAL		110

This page is intentionally left blank. Use the space if needed.

1. A) In Figure, four particles form a square.



The particles have charges $q_1 = -q_2 = 100 \ nC$ and $q_3 = -q_4 = 200 \ nC$, and distance $a = 5.0 \ cm$. What are the x and y components of the net electrostatic force on particle 3?

$$\begin{array}{c} q_{1} = 100 \times 10^{-9} C & +1 & 2^{-1} () \quad F_{3} \text{ met}_{12} & \mathcal{L}_{53} \text{ met}_{12} & ? \quad F_{3} \text{ met}_{12} = \frac{3}{21} + \frac{7}{21} + \frac{7}{32} + \frac{7}{34} & (2) \\ q_{2} = -q_{3} & +3 & a & 4^{-3} & F_{32} & (2) & \rightarrow F_{3} \text{ met}_{12} = |F_{24}| + |F_{32}| Cos45 & (1) \\ q_{4} = -q_{3} & +3 & a & 4^{-3} & F_{31} & f_{32} & (2) & \rightarrow F_{3} \text{ met}_{12} = |F_{32}| \leq \ln 45 - |F_{31}| & (1) \\ \hline q_{2} = -q_{3} & f_{31} & f_{32} & (2) & -\frac{1}{31} + \frac{7}{31} + \frac$$

B) In Figure (a), particle 1 (of charge q_1) and particle 2 (of charge q_2) are fixed in place on an x-axis, 8.00 cm apart. Particle 3 (of charge $q_3 = +8.00 \times 10^{-19} C$) is to be placed on the line between particles 1 and 2 so that they produce a net electrostatic force $F_{3,net}$ on it.



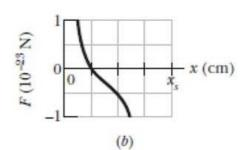


Figure (b) gives the x component of that force versus the coordinate x at which particle 3 is placed. The scale of the x axis is set by $x_s = 8.0 \ cm$.

- i What is the sign of charge q_1 ?
- ii What is the ratio q_2/q_1 ?


- 2. In the figure below, a nonconducting rod of length $L = 8.15 \ cm$ has a charge $q = -4.23 \ fC$ uniformly distributed along its length.
 - i What is the linear charge density of the rod?
 - ii What are the magnitude and direction (relative to the +x-axis) of the electric field produced at point P, at distance $a = 12.0 \ cm$ from the rod?
 - iii What is the electric field magnitude produced at distance $a = 50.0 \ cm$ by the rod?
 - iv What is the electric field magnitude produced at distance $a = 50.0 \ cm$ by <u>a particle of charge</u> $q = -4.23 \ fC$ that replaces the rod?

3. An infinitely long cylindrical insulating shell of inner radius a and outer radius b has a uniform volume charge density ρ . A line of uniform linear charge density λ , is placed along the axis of the shell. Determine the electric field in the following regions:

i
$$r < a$$

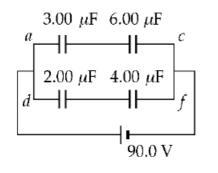
ii $a < r < b$
iii $r > b$
i) $r < a$
 $\oint \vec{E} \cdot d\vec{A} = \underbrace{\operatorname{Senc}}_{E_0}$
 $i (2\pi r \ell) = \underbrace{\operatorname{Senc}}_{E_0}$
 $i (2\pi r \ell) = \underbrace{\operatorname{Senc}}_{E_0}$
 $i (2\pi r \ell) = \underbrace{\operatorname{Senc}}_{E_0}$
 $i (2\pi r \ell) = \underbrace{\operatorname{Senc}}_{E_0}$
 $i (2\pi r \ell) = \underbrace{\operatorname{Senc}}_{E_0}$
 $i (2\pi r \ell) = \underbrace{\operatorname{Senc}}_{E_0}$
 $i (2\pi r \ell) = \underbrace{\operatorname{Senc}}_{E_0}$
 $i (2\pi r \ell) = \underbrace{\operatorname{Senc}}_{E_0}$
 $i (2\pi r \ell) = \underbrace{\operatorname{Senc}}_{E_0}$
 $i (2\pi r \ell) = \underbrace{\operatorname{Senc}}_{E_0}$
 $i (2\pi r \ell) = \underbrace{\operatorname{Senc}}_{E_0}$
 $i (2\pi r \ell) = \underbrace{\operatorname{Senc}}_{E_0}$
 $i (2\pi r \ell) = \underbrace{\operatorname{Senc}}_{E_0}$
 $i (2\pi r \ell) = \underbrace{\operatorname{Senc}}_{E_0}$
 $i (2\pi r \ell) = \underbrace{\operatorname{Senc}}_{E_0}$
 $i (2\pi r \ell) = \underbrace{\operatorname{Senc}}_{E_0}$
 $i (2\pi r \ell) = \underbrace{\operatorname{Senc}}_{E_0}$
 $i (2\pi r \ell) = \underbrace{\operatorname{Senc}}_{E_0}$
 $i (2\pi r \ell) = \underbrace{\operatorname{Senc}}_{E_0}$
 $i (2\pi r \ell) = \underbrace{\operatorname{Senc}}_{E_0}$
 $i (2\pi r \ell) = \underbrace{\operatorname{Senc}}_{E_0}$
 $i (2\pi r \ell) = \underbrace{\operatorname{Senc}}_{E_0}$
 $i (2\pi r \ell) = \underbrace{\operatorname{Senc}}_{E_0}$
 $i (2\pi r \ell) = \underbrace{\operatorname{Senc}}_{E_0}$
 $i (2\pi r \ell) = \underbrace{\operatorname{Senc}}_{E_0}$
 $i (2\pi r \ell) = \underbrace{\operatorname{Senc}}_{E_0}$
 $i (2\pi r \ell) = \underbrace{\operatorname{Senc}}_{E_0}$
 $i (2\pi r \ell) = \underbrace{\operatorname{Senc}}_{E_0}$
 $i (2\pi r \ell) = \underbrace{\operatorname{Senc}}_{E_0}$
 $i (2\pi r \ell) = \underbrace{\operatorname{Senc}}_{E_0}$
 $i (2\pi r \ell) = \underbrace{\operatorname{Senc}}_{E_0}$
 $i (2\pi r \ell) = \underbrace{\operatorname{Senc}}_{E_0}$
 $i (2\pi r \ell) = \underbrace{\operatorname{Senc}}_{E_0}$
 $i (2\pi r \ell) = \underbrace{\operatorname{Senc}}_{E_0}$
 $i (2\pi r \ell) = \underbrace{\operatorname{Senc}}_{E_0}$
 $i (2\pi r \ell) = \underbrace{\operatorname{Senc}}_{E_0}$
 $i (2\pi r \ell) = \underbrace{\operatorname{Senc}}_{E_0}$
 $i (2\pi r \ell) = \underbrace{\operatorname{Senc}}_{E_0}$
 $i (2\pi r \ell) = \underbrace{\operatorname{Senc}}_{E_0}$
 $i (2\pi r \ell) = \underbrace{\operatorname{Senc}}_{E_0}$
 $i (2\pi r \ell) = \underbrace{\operatorname{Senc}}_{E_0}$
 $i (2\pi r \ell) = \underbrace{\operatorname{Senc}}_{E_0}$
 $i (2\pi r \ell) = \underbrace{\operatorname{Senc}}_{E_0}$
 $i (2\pi r \ell) = \underbrace{\operatorname{Senc}}_{E_0}$
 $i (2\pi r \ell) = \underbrace{\operatorname{Senc}}_{E_0}$
 $i (2\pi r \ell) = \underbrace{\operatorname{Senc}}_{E_0}$
 $i (2\pi r \ell) = \underbrace{\operatorname{Senc}}_{E_0}$
 $i (2\pi r \ell) = \underbrace{\operatorname{Senc}}_{E_0}$
 $i (2\pi r \ell) = \underbrace{\operatorname{Senc}}_{E_0}$
 $i (2\pi r \ell) = \underbrace{\operatorname{Senc}}_{E_0}$
 $i (2\pi r \ell) = \underbrace{\operatorname{Senc}}_{E_0}$
 $i (2\pi r \ell) = \underbrace{\operatorname{Senc}}_{E_0}$
 $i (2\pi r \ell) = \underbrace{\operatorname{Senc}}_{E_0}$
 $i (2\pi r \ell) = \underbrace{\operatorname{Senc}}_{E_0}$
 $i (2\pi r \ell) = \underbrace{\operatorname{Senc}}_{E_0}$
 $i (2\pi r \ell) = \underbrace{\operatorname{Senc}}_{E_0}$
 $i (2\pi r \ell) = \underbrace{\operatorname{Senc}}_{E_0}$
 $i (2\pi r \ell) = \underbrace{\operatorname{Senc}}_{E_0}$
 $i (2\pi r \ell) = \underbrace{\operatorname{Senc}}_{E_0}$
 $i (2\pi r$

4. Two very thin non-conducting rods are placed together as shown. Both rods have lengths of L and they carry uniform charges of +q and -q over their lengths. Find the potential at point P at a distance a and d from the positively and negatively charged rods as shown. Don't perform integration.



d X V= 1/16 C dv=1 dq 2 dq=? dq=?dx 2 dq=-7d dg= h 3 LD +V

5. For the system of capacitors shown in Figure,



find

- i the equivalent capacitance of the system,
- ii the potential across each capacitor,
- iii the charge on each capacitor.

 $\begin{array}{c} Cegv = ? \quad \frac{3}{3} \prod \frac{6}{4} \prod \frac{1}{\sqrt{c_{ac}}} = \frac{1}{3\mu F} + \frac{1}{6\mu F} = C_{ac} = 2\mu F \\ = 2\prod \frac{4}{11} \prod \frac{1}{\sqrt{c_{ac}}} = \frac{1}{3\mu F} + \frac{1}{6\mu F} = C_{ac} = 2\mu F \\ = 2\mu F + \frac{1}{2\mu F} = C_{ac} = 1.33\mu F \\ = 2\mu F + \frac{1}{4\mu F} = C_{ac} = 1.33\mu F \\ = 2\mu F + \frac{1}{4\mu F} = C_{ac} = 1.33\mu F \\ = 2\mu F + \frac{1}{4\mu F} = C_{ac} = 299.7\mu C \\ = 299.7\mu C \\ = 1007 \qquad P_{V} \sim Q = C_{ac} = 2\mu F + \frac{1}{4\mu F} = 299.7\mu C \\ = 1007 \qquad P_{V} \sim Q = C_{ac} = 2\mu F + \frac{1}{4\mu F} = 299.7\mu C \\ = 1007 \qquad P_{V} \sim Q = C_{ac} = 2\mu F + \frac{1}{4\mu F} = 2907 = 299.7\mu C \\ = 1007 \qquad P_{V} \sim Q = C_{ac} = 2\mu F + \frac{1}{4\mu F} = 2907 = 299.7\mu C \\ = 1007 \qquad P_{V} \sim Q = C_{ac} = 2\mu F + \frac{1}{4\mu F} = 2907 = 299.7\mu C \\ = 1007 \qquad P_{V} \sim Q = C_{ac} = 2\mu F + \frac{1}{4\mu F} = 2907 = 299.7\mu C \\ = 1007 \qquad P_{V} \sim Q = C_{ac} = 2\mu F + \frac{1}{4\mu F} = 2907 = 299.7\mu C \\ = 1007 \qquad P_{V} \sim Q = C_{ac} = 2\mu F + \frac{1}{4\mu F} = 2907 = 299.7\mu C \\ = 1007 \qquad P_{V} \sim Q = C_{ac} = 2\mu F + \frac{1}{4\mu F} = 2907 = 299.7\mu C \\ = 1007 \qquad P_{V} \sim Q = C_{ac} = 2\mu F + \frac{1}{4\mu F} = 2907 = 299.7\mu C \\ = 1007 \qquad P_{V} \sim Q = C_{ac} = 2\mu F + \frac{1}{4\mu F} = 2907 = 299.7\mu C \\ = 1007 \qquad P_{V} \sim Q = C_{ac} = 2\mu F + \frac{1}{4\mu F} = 2907 = 299.7\mu C \\ = 1007 \qquad P_{V} \sim Q = C_{ac} = 2\mu F + \frac{1}{4\mu F} = 2907 = 299.7\mu C \\ = 1007 \qquad P_{V} \sim Q = C_{ac} = 2\mu F + \frac{1}{4\mu F} = 2907 = 299.7\mu C \\ = 1007 \qquad P_{V} \sim Q = C_{ac} = 2\mu F + \frac{1}{4\mu F} = 2907 = 299.7\mu C \\ = 1007 \qquad P_{V} \sim Q = 2907 = 2907 = 299.7\mu C \\ = 1007 \qquad P_{V} \sim Q = 2907 = 2907 = 2907 = 299.7\mu C \\ = 1007 \qquad P_{V} \sim Q = 2007 = 2907 = 2$ $\begin{array}{c|c}
6_{MF} \\
180\mu c \\
180\mu c \\
- 180\mu c \\
- 190\mu c \\
- 19.7\mu c \\
- 90\nu \\
- 90\nu \\
- 30\nu \\
- 30\nu \\
- 30\nu \\
- 20F \\
- 20F \\
- 20V \\
- 20V \\
- 20V \\
- 20V \\
- 20V \\
- 20V \\
- 20V \\
- 20V \\
- 20V \\
- 20V \\
- 20V \\
- 20V \\
- 20V \\
- 20V \\
- 20V \\
- 20V \\
- 20V \\
- 20V \\
- 20V \\
- 20V \\
- 20V \\
- 20V \\
- 20V \\
- 20V \\
- 20V \\
- 20V \\
- 20V \\
- 20V \\
- 20V \\
- 20V \\
- 20V \\
- 20V \\
- 20V \\
- 20V \\
- 20V \\
- 20V \\
- 20V \\
- 20V \\
- 20V \\
- 20V \\
- 20V \\
- 20V \\
- 20V \\
- 20V \\
- 20V \\
- 20V \\
- 20V \\
- 20V \\
- 20V \\
- 20V \\
- 20V \\
- 20V \\
- 20V \\
- 20V \\
- 20V \\
- 20V \\
- 20V \\
- 20V \\
- 20V \\
- 20V \\
- 20V \\
- 20V \\
- 20V \\
- 20V \\
- 20V \\
- 20V \\
- 20V \\
- 20V \\
- 20V \\
- 20V \\
- 20V \\
- 20V \\
- 20V \\
- 20V \\
- 20V \\
- 20V \\
- 20V \\
- 20V \\
- 20V \\
- 20V \\
- 20V \\
- 20V \\
- 20V \\
- 20V \\
- 20V \\
- 20V \\
- 20V \\
- 20V \\
- 20V \\
- 20V \\
- 20V \\
- 20V \\
- 20V \\
- 20V \\
- 20V \\
- 20V \\
- 20V \\
- 20V \\
- 20V \\
- 20V \\
- 20V \\
- 20V \\
- 20V \\
- 20V \\
- 20V \\
- 20V \\
- 20V \\
- 20V \\
- 20V \\
- 20V \\
- 20V \\
- 20V \\
- 20V \\
- 20V \\
- 20V \\
- 20V \\
- 20V \\
- 20V \\
- 20V \\
- 20V \\
- 20V \\
- 20V \\
- 20V \\
- 20V \\
- 20V \\
- 20V \\
- 20V \\
- 20V \\
- 20V \\
- 20V \\
- 20V \\
- 20V \\
- 20V \\
- 20V \\
- 20V \\
- 20V \\
- 20V \\
- 20V \\
- 20V \\
- 20V \\
- 20V \\
- 20V \\
- 20V \\
- 20V \\
- 20V \\
- 20V \\
- 20V \\
- 20V \\
- 20V \\
- 20V \\
- 20V \\
- 20V \\
- 20V \\
- 20V \\
- 20V \\
- 20V \\
- 20V \\
- 20V \\
- 20V \\
- 20V \\
- 20V \\
- 20V \\
- 20V \\
- 20V \\
- 20V \\
- 20V \\
- 20V \\
- 20V \\
- 20V \\
- 20V \\
- 20V \\
- 20V \\
- 20V \\
- 20V \\
- 20V \\
- 20V \\
- 20V \\
- 20V \\
- 20V \\
- 20V \\
- 20V \\
- 20V \\
- 20V \\
- 20V \\
- 20V \\
- 20V \\
- 20V \\
- 20V \\
- 20V \\
- 20V \\
- 20V \\
- 20V \\
- 20V \\
- 20V \\
- 20V \\
- 20V \\
- 20V \\
- 20V \\
- 20V \\
- 20V \\
- 20V \\
- 20V \\
- 20V \\
- 20V \\
- 20V \\
- 20V \\
- 20V \\
- 20V \\
- 20V \\
- 20V \\
- 20V \\
- 20V \\
- 20V \\
- 20V \\
- 20V \\
- 20V \\
- 20V \\
- 20V \\
- 20V \\
- 20V \\
- 20V \\
- 20V \\
- 20V \\
- 20V \\
- 20V \\
- 20V \\
- 20V \\
- 20V \\
- 20V \\
- 20V \\
- 20V \\
- 20V \\
- 20V \\
- 20V \\
- 20V \\
- 20V \\
- 20V \\
- 20V \\
- 20V \\
- 20V \\$ <u>Зм</u> 180µс 2_МF 19.7_МС